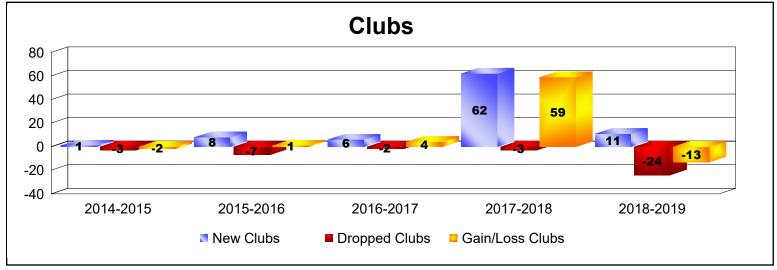
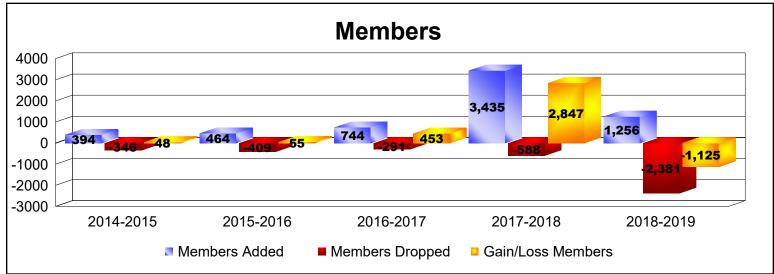
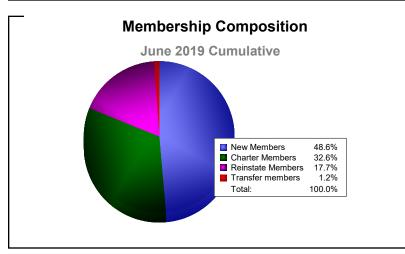
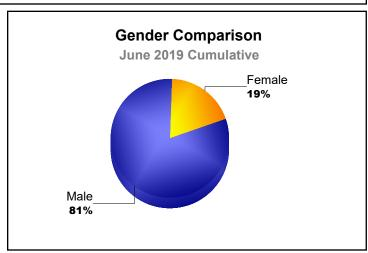
District 305 N1 As of June 2019 Cumulative

Year	New Clubs	Dropped Clubs	Gain/ Loss Clubs	New Members	Charter Members	Reinstate Members	Transfer Members	Total Member Added	Total Members Dropped	Gain/ Loss Members
2014-2015	1	-3	-2	300	33	47	14	394	-346	48
2015-2016	8	-7	1	252	185	15	12	464	-409	55
2016-2017	6	-2	4	556	148	18	22	744	-291	453
2017-2018	62	-3	59	1776	1594	52	13	3435	-588	2847
2018-2019	11	-24	-13	610	409	222	15	1256	-2381	-1125
Average	18	-8	10	699	474	71	15	1259	-803	456









MBR0065 Page 1 of 1 10/23/2019 1:29:18PM